INSTRUCTIONS

Thank you for purchasing the Vision Assessment Corporation Variable Fixation Disparity Polarized Variable Vectograph Vision Therapy System, P/N 1060PL-VFD.



PURPOSE

A two-dimensional Fixation Disparity cross with central Fusion Lock for evaluation of a patient's understanding of learned and integrated strategies following assessment and treatment with the Binocular Vision Dysfunction Diagnostic & Treatment System, P/N 1070-PL.

FAMILIARIZE YOURSELF WITH THE VECTOGRAPH

- Polarized Variable Vectograph Vision Therapy System consists of:
 - 1. 1 Therapy Binder



2. 1 Guide



- 3. 2 Vectographic Panels
 - Panel 1 (Blue Bar at Bottom)



Panel 2 (Numbers/Letters at Bottom)



4. 1 Pair Standard Polarized Viewers



5. 1 Instruction Manual

TESTING CONDITIONS

- Well-lit, glare-free area
- If reflections or glare on the Vectograph can be seen, try tilting it or choose another testing location.

ADMINISTRATION

This Vectograph will indicate if a patient still needs the Gem to guide their fusion response on the Fixation Disparity cross or if sufficient learning strategies developed, during his/her use of the Binocular Vision Dysfunction Diagnostic & Treatment System, to transfer what was learned to this central two-dimensional fixation disparity cross without the aid of the float or SILO affect present on the three-dimensional Gem Vectographs.

1. Place the polarized viewers on the patient.

PLEASE NOTE: DOCTOR SHOULD ADVISE WHETHER OR NOT POLARIZED VIEWERS SHOULD BE WORN OVER PATIENT'S PRESCRIPTION GLASSES.

- 2. Hold the Vectograph approximately 16 inches (40cm) in front of the patient.
- 3. Align the panels at 0.
- 4. Ask the patient to look at the cross in the center of the Vectograph.
- 5. Slowly slide the panels apart and have the patient indicate when he/she is no longer able to fuse the Fixation Disparity cross or the **E** (Breaking Point).
- 6. Note the number/letter in the space on the blue bar at the bottom of the Vectograph. Refer to "Scoring" section of this manual.
- Next, as you slowly slide the panels back together, ask the patient to identify when he/she is able to see both the Fixation Disparity cross and E in the center of the Gem as single clear images again (Recovery Point).
- 8. Note the number/letter in the in the space on the blue bar at the bottom of the Vectograph. Refer to "Scoring" section of this manual.
- 9. Repeat steps 3-8 until patient can achieve the doctor's recommended goal.

SCORING

- Each letter on the bottom blue bar represents one diopter (Base-In) (Divergence / Relaxing).
- Each number 1-10 on the bottom blue bar represents one diopter. (Base-Out) (Convergence / Crossing).
- Each number 10-24 represents two diopters. (Base-Out) (Convergence / Crossing).
- 40 diopter range of separation available.


CARE/HANDLING & STORAGE

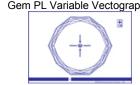
- Clean vectographic panels and guide with a soft, damp, lint-free cloth. Dampen cloth using glass cleaner or mild detergent/water.
- **CAUTION: DO NOT IMMERSE THE VECTOGRAPHIC PANELS IN** WATER. DO NOT SPRAY CLEANER DIRECTLY ONTO PANELS.
- **W** D Store Vectograph in a dry place away from direct sunlight.
- Clean polarized viewers using lens cleaner and soft, lint-free cloth.
- If panels are removed from guide during cleaning, replace the panels in the guide placing the panel with the blue bar on top of the panel with the numbers/letters and ensuring that the plastic portion of the guide is behind the panels.

WARRANTY

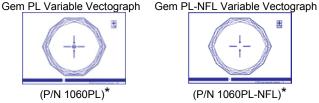
1 year manufacturer warranty from date of purchase.

RELATED PRODUCTS






(P/N 1060PL)*



Far Point Fixation Disparity (P/N 1065-FPFD)



Binocular Vision Dysfunction Diagnostic & Treatment System



^{*}Included in Binocular Vision Dysfunction Diagnotic & Treatment System, P/N 1070-PL



Variable Fixation Disparity Polarized Variable Vectograph

P/N 1060PL-VFD INSTRUCTIONS

Vision Assessment Corporation 2675 Coyle Avenue Elk Grove Village, Illinois 60007 USA

Phone: 1 847 239 5889

Toll Free USA: 1 866 887 9692

Email: sales@VisionAssessment.com Web: www.VisionAssessment.com

Schiffgraben 41, Hannover 30175, Germany